892 Women Founded Startups That Have Raised \$1M+ in 2022

**2022 Women Founder Report** 

March 2023

Harlem Capital


# Introduction

This is our 2022 Women Founder Report, which tracks US based Women founders who have raised \$1M+ in venture funding.

This year we found 977 companies that raised, but this report focuses on the 892 companies with public funding information.

The full list of 892 companies can be found in <u>Airtable</u>.







# Key Findings

1) The 892 companies raised \$17.9B of capital with a median raise of \$6.5M


2) White women-led companies represent 74% of total companies, but 68% of capital raised

3) Seed rounds represent 30% of total companies, but only 6% of capital raised

4) Software, Healthcare, Biotech, and Fintech represent 41%

5) California and New York represent 56% of companies, but 67% of capital raised

6) Only 9 investors invested in 10 or more women founded companies





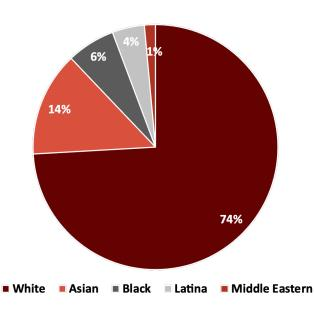


# **Overview Of Companies In The Report**

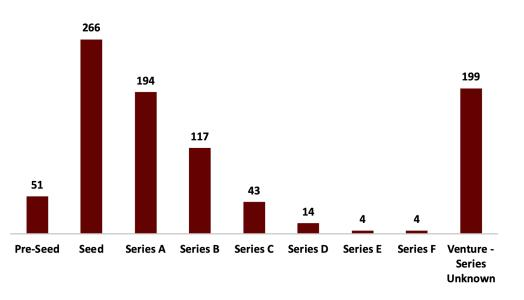


\$17.9B Total Raised \$6.5M Median Raised

**Companies By Race** 



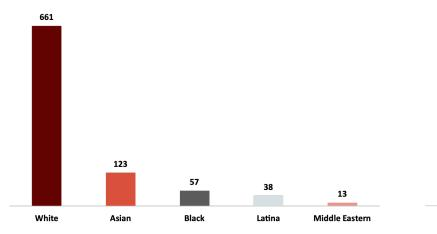
**Companies By Funding Stage** 



# 892 Companies Represented

#### Number of Companies

White Women are 5.4x the number of companies than Asian Women, 11.6x Black Women, and 17.4x Latina Women

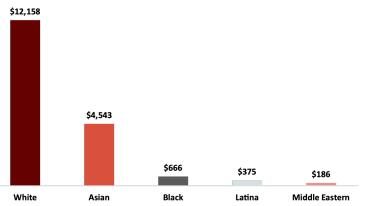


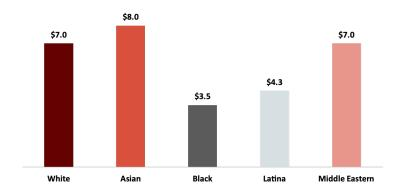
#### **Total Capital Raised**

White Women Represent 68% of Capital Raised Compared to 74% of Companies

#### **Median Capital Raised**

Middle Eastern and Asian Women Had the Highest Median Capital Raised





Note: Dollars in millions.

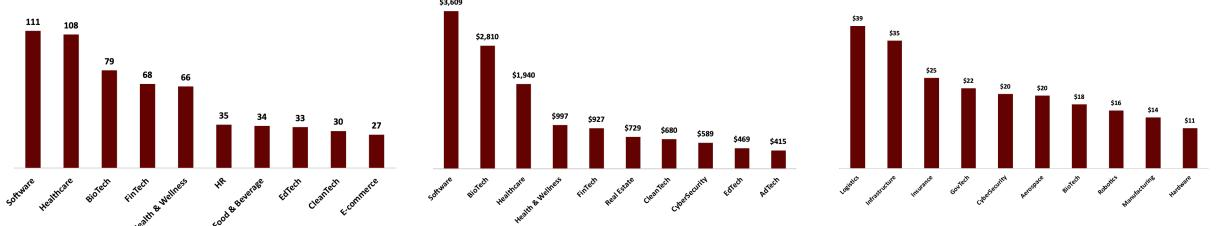
# 43 Industries Represented

#### Number of Companies

#### **Total Capital Raised**

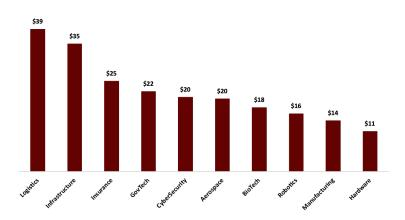
#### Median Capital Raised

Software, Healthcare, BioTech, and Fintech represent 41% of Companies.



Software companies raised the most capital across all companies

#### The median fundraise is skewed by the number of investments in each industry



# 44 Headquarter States Represented

#### Number of Companies

#### **Total Capital Raised**

#### **Median Capital Raised**

California and New York Represent 56% of Companies California and New York Represent 67% of Total Capital Raised

\$720

co

FL

\$176

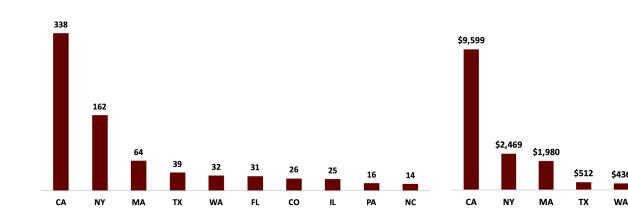
\$160

NC

\$153

PA

The Median Capital Raised is about the same between California and New York





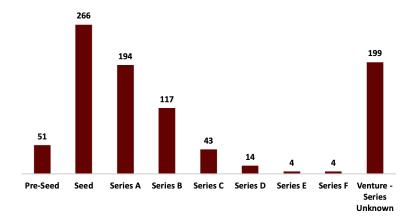
# 8 Latest Round Stages Represented

#### Number of Companies

#### **Total Capital Raised**

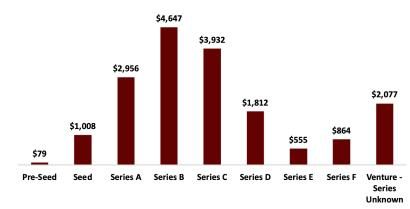
#### Median Capital Raised

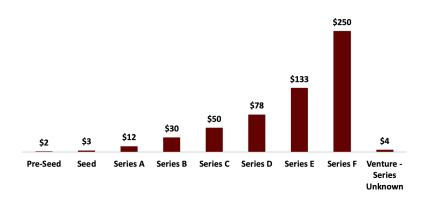
30% of the companies raised a round at the Seed Stage



#### Series A – C rounds represent 64% of Total Capital Raised

### Median Capital Raised reflects fewer, larger rounds at the later stage






# Top 10 Largest Raises in 2022

Represent \$3.9B of capital or 22% of total capital raised in 2022

VYMO	Veev	SINGLERA Genomics	brancĥ	
\$1,600 Amount raised	\$400 Amount raised	\$300 Amount raised	\$282 Amount raised	\$264 Amount raised
Software Industry	Real Estate Industry	BioTech Industry	Adtech Industry	EdTech Industry
stax	lyra	<b>Ø</b> sense		Г! Factorial
\$245 Amount raised	\$235 Amount raised	\$200 Amount raised	pathlock \$200 Amount raised	\$200 Amount raised
FinTech Industry	Health & Wellness Industry	Software Industry	Cybersecurity Industry	CleanTech Industry

# 8 Harlem Capital Companies On The List



## 61 Investors Have Made 5+ Investments

But only 9 investors made 10+ investments

Rank	Investor	Investments
1	Gaingels	29
2	Techstars	23
3	Alumni Ventures	20
4	Tiger Global Management	17
5	Sequoia Capital	13
6	Y Combinator	12
7	Precursor Ventures	11
8	General Catalyst	10
9	Lightspeed Venture Partners	10
10	Goodwater Capital	9
11	Google Ventures	9
12	Andreessen Horowitz	8
13	New Enterprise Associates	8
14	Khosla Ventures	8
15	Harlem Capital Partners	8
16	8VC	7
17	Accel	7
18	Bessemer Venture Partners	7
19	Craft Ventures	7
20	First Round Capital	7
21	Lux Capital	7
22	Felicis	7
23	HearstLab	7
24	Insight Partners	7
25	SOSV	7
26	The Artemis Fund	7
27	Ulu Ventures	7
28	Canaan Partners	6
29	Elevate Capital	6
30	Female Founders Fund	6

Rank	Investor	Investments
31	Plug and Play	6
32	FJ Labs	6
33	Index Ventures	6
34	Norwest Venture Partners	6
35	What If Ventures	6
36	Great Oaks Venture Capital	6
37	Greycroft	6
38	M13	6
39	Portfolia	6
40	Salesforce Ventures	6
41	Sand Hill Angels	6
42	Battery Ventures	5
43	IndieBio	5
44	Menlo Ventures	5
45	S2G Ventures	5
46	Bain Capital Ventures	5
47	BoxGroup	5
48	Celesta Capital	5
49	Hustle Fund	5
50	Emerson Collective	5
51	Halogen Ventures	5
52	Initialized Capital	5
53	Pear VC	5
54	Casdin Capital	5
55	New York Ventures	5
56	Slow Ventures	5
57	Graham & Walker	5
58	The Helm	5
59	Uncork Capital	5
60	Valor Equity Partners	5
61	Global Founders Capital	5

Note: Only includes investments in \$1M+ rounds

# Let's change the face of entrepreneurship, together.

Airtable List of All 892 Companies

